



SPECTRUM

LIGHT





High Voltage



Power: 6-12W Body Diameter: 45mm

Lumen: 800lm



Body Diameter : 65mm

Lumen : 2900lm

nm

Low Voltage



Power: 3-6W

Body Diameter: 25mm

Lumen: 350lm



Power: 5-8W

Body Diameter: 35mm

Lumen: 550lm



Power: 8-15W Body Diameter: 45mm Lumen: 1100lm

Body

Available in AC 220 integrated, 48V magnetic, surface mounted and suspended, a wide range of solutions with light sources and optics for all your lighting needs.

Special back cover construction, can be adjusted 200 times without loosening, perfect proportions.

Interchangeable Opti Beam reflectors and refractors for high lighting efficiency and uniform spread.

Accessories

Honeycomb louvre, Linear Spread glass, glass.

Finish

Black or white colour.

LED sources

Light source: COB LED CRI: 90 I CCT: 3000K, 4000K Other CRI and CCT options available on request.

Optic

Lens

Narrow, medium and wide beam angle available.

Driver

Supplied with internal driver.

Applications

Mainly used in high-end commercial space (clothing shops, furniture shops and other brand boutiques, car displays, jewelry, star hotels, high-end clubs, museums, chain stores, brand sales halls, professional windows, counters and other accent lighting places).

Suitable Accessories



Linear Spread glass



Glass



Honeycomb louvre









EMMA 45

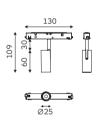
32.04516

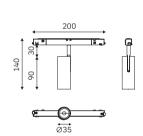
EMMA 62 32.06220 EMMA 73 Intrack

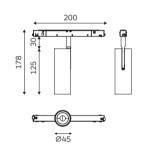
EMMA 90

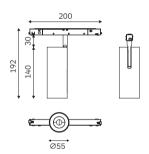
32.07315

32.09015









Code Ordering Example: 3 2 . 0 4 5 1 9 - 9 0 3 0 1 7 D 0 1 0

	Product Code	Light Source Code		>CRI	ССТ		LED Power		Beam Angle (BA)	Driver Options		Finish
FOS 45 Track Lighting	32.04519	CA	COB LED	90	30	3000K	10W	720 lm	17°/24°/37°	D0	No Dim	10 🗆 WH
					40	4000k		756 lm				20 ■ BK
FOS 55 Track Lighting	32.05516	CA	COB LED	90	30	3000K	18W	1296 lm	17°/24°/37°	_		
					40	4000k		1360 lm				
FOS 65 Track Lighting	31.06512	CA	COB LED	90	30	3000K	25W	1800 lm	17°/24°/37°	_		
					40	4000k		1890 lm				

Body

Available in AC 220 integrated, 48V magnetic, surface mounted and suspended, a wide range of solutions with light sources and optics for all your lighting needs.

Special back cover construction, can be adjusted 200 times without loosening, perfect proportions.

Interchangeable Opti Beam reflectors and refractors for high lighting efficiency and uniform spread.

Accessories

Honeycomb louvre, Linear Spread glass, glass.

Finish

Black or white colour.

LED sources

Light source: COB LED CRI: 90 I CCT: 3000K, 4000K Other CRI and CCT options available on request.

Optic

Narrow, medium and wide beam angle available.

Driver

Supplied with internal driver.

Applications

Mainly used in high-end commercial space (clothing shops, furniture shops and other brand boutiques, car displays, jewelry, star hotels, highend clubs, museums, chain stores, brand sales halls, professional windows, counters and other accent lighting places).

Suitable Accessories



Linear Spread glass





Honeycomb louvre





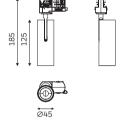


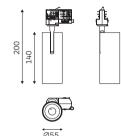
31.06211

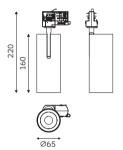
ACTION 62 Intrack

ACTION 62 32.06213 Flexible Chain Leg ACTION 62 With Driver Box

↑ **፲፰፰፰፰॥** :¶:







Code Ordering Example: 3 2 . 0 4 5 1 9 - 9 0 3 0 1 7 D 0 1 0

32.06211

Product Light Source Code >CRI CCT LED Nominal Beam Angle Driver Finish Code Power Lumen (BA) Options FOS 45 720 lm **17°/24°/37°** 10 🗆 WH 32.04519 CA COB LED **30** 3000K 10W D0 No Dim Track Lighting 20 ■ BK **40** 4000k 756 lm FOS 55 1296 lm 17°/24°/37° 32.05516 CA COB LED **30** 3000K 18W Track Lighting **40** 4000k 1360 lm FOS 65 1800 lm 17°/24°/37° 31.06512 CA COB LED **30** 3000K Track Lighting **40** 4000k 1890 lm

Artdon Lighting Limited 中山雅大光电有限公司

No.15 Zhihe 3rd street, Yumin,
Dongsheng town, Zhongshan City,
Guangdong, China
广东省中山市东升镇裕民志和三街15号
Tel:+86-760-2221 1886 Fax:+86-760-2221 1890

E-mail: Sales@artdon.cn www.artdon.cn

